INGENERIC

MICROLENS ARRAYS Perfection for High-End-Applications

GENERAL DESCRIPTION

Microlens Arrays with superior form accuracy are used for applications, where reliability and highest efficiency are crucial criteria. They range from the collimation of fiber bundles over beam transformation for fiber coupling to the homogenization of laser light. The lateral dimensions of the arrays range from some millimeters in the micro-scale up to 45 millimeters for the macro-scale. The dimension of the array structures are typically in the sub-millimeter-range. With its unique production technique, INGENERIC is able to keep the form and pitch accuracy of the arrays within the submicron range. Customized microlens arrays are our daily business: From lens design, prototype manufacturing and small series production to mass production.


ADVANTAGES

- monolithic array
- highest transmission due to minimized transition zones
- highest level of precision and uniformity
- reliable and stable quality
- manufacturing process highly economical at large quantities
- high flexibility with respect to geometry

QUALITY

We operate a strict quality control policy. For diagnosing the relevant product characteristics and thus ensuring the specified quality, INGENERIC has a considerable equipment of measurement devices available. Beyond that, certain products can further be tested in the application which they will encounter at your site.

In conjunction with our sophisticated manufacturing technology, this guarantees the production of optics with unsurpassed collimation and homogenization characteristics.




INGENERIC

SPHERICAL AND ASPHERICAL MICROLENS ARRAYS

Major applications for lens arrays with spherical or aspherical curvature are imaging and illumination as well as the effective collimation of laser light. Lens apertures from 0.125 mm up to 3.0 mm are possible. High filling factors and minimum dead zones allow unique beam shaping results.

Most spherical and aspherical microlens arrays are customized solutions, especially designed and manufactured for the individual needs of our customers. We manage to manufacture microlens arrays with the following typical characteristics:

Material:	optical glass (high refractive index material)
Max. array size:	app. 45.0 x 45.0 mm
EFL:	0.25 5.0 mm
Lens diameter:	0.125 3.0 mm
Lens aperture:	round, rectangular
Arrangement:	linear, hexagonal
QTY of lenslets per array:	5 2000
Pitch:	0.125 4.0 mm
Pitch accuracy:	< 2 µm across 25 mm
Form accuracy:	< 250 nm
EFL tolerance:	< 1% *
Application:	e.g. collimation of VCSEL, fiber, waveguide arrays
Dead zones:	< 10 µm
CT accuracy:	< 20 µm

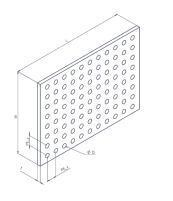


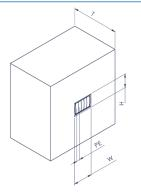
*) High relative radius tolerance (< 0.2%). For deviating requirements, please contact our specialists.

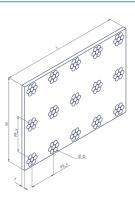
EXAMPLE PRODUCTS

Lens Type	Size [mm]	QTY of lenslets	C.A. ø [mm]	Arrangement	EFL [mm]	PE [mm]	D [mrad]	Material
MLA-SPH-PL-CX-0.70	5.0 x 4.0 x 0.577	16	0.24	1 x 16	0.70	PE _x 0.25	0.25	K-VC89
MLA-ASPH-PL-CX-3.25	18.0 x 16.0 x 1.055	100	1.05	10 x 10	3.25	PE _x ; PE _y 1.5	1.5	K-VC89

EXAMPLE ARRANGEMENTS







Phone + 49 2401 804 70400 Fax + 49 2401 804 70499

contact@ingeneric.com www.ingeneric.com

INGENERIC

MICROLENS ARRAYS

CYLINDRICAL MICROLENS ARRAYS

Cylindrical Microlens arrays are used for the transformation of high power diode laser beams. The INGENERIC micro-cylindrical arrays stand out due to an aberration free image and an optimum light efficiency. Assuring facts for these features are the extremely high pitch-repeatability and the minimized dead-zones between the lens elements. Due to the high form accuracy the arrays show an extremely stable focus position.

Material:	optical glass (high index material)			
Max. array size	40.0 x 40.0 mm			
EFL:	1.0 35.0 mm			
Pitch:	0.2 5.0 mm			
Pitch accuracy:	< 2 µm across 25 mm			
Form accuracy:	< 100 nm			
EFL-tolerance:	< 1%			
Transition zone between lenslets:	< 10 µm			
Application	i. e. Homogenizing < 2kW			

EXAMPLE PRODUCTS

Lens Type	L [mm]	W [mm]	CT [mm]	EFL [mm]	PE [mm]	Material
Homogenizer Array-18.5	35.0	28.0	2.0	18.5	1.3	K-VC89
Homogenizer Array-19.4	30.0	26.0	2.0	19.4	0.8	K-VC89

